

|    | _  |   |    |
|----|----|---|----|
| -  | п. | ~ | ^  |
| ьч | ĸı | • | "  |
|    |    | _ | v- |

base number

| Color       | Finish  |
|-------------|---------|
| Temperature | Options |

1.To build a product code in our configurator select the specify button on the base model # product page

2. To build a manual product code on this datasheet choose from the options listed below in blue font and add the suffix to the base model #

### GENERAL

| Series: Slim                    |  |
|---------------------------------|--|
| Brand: Platek                   |  |
| Division: Exterior              |  |
| Mounting Type: Post             |  |
| Mounting Location: Above Ground |  |
| Subcategory: Bollard            |  |

| Mounting Type: Post                           |
|---|
| Mounting Location: Above Ground               |
| Subcategory: Bollard                          |
| PHYSICAL                                      |
| Shape: Rectangle                              |
| Length (mm): 116                              |
| Length (in): 4 1/16                           |
| Width (mm): 36                                |
| Width (in): 1 7/16                            |
| Height (mm): 800                              |
| Depth (mm): 36                                |
| Height (in): 31 ½                             |
| Depth (in): 1 1/16                            |
| Light Distribution: Direct                    |
| Screws: A4 stainless steel                    |
| Diffuser: Clear tempered glass                |
| Gasket: Gore (r) valve                        |
| Fixture Finish: GRY / ANT / COR               |
| Fixture Material: Extruded Aluminum           |
| Cable Details: Cable input: 5.5-10 mm         |
| Upon Request: Finishes - Black, White, Corten |
| ELECTRICAL                                    |

#### ELECTRICAL

| LED                                  |
|--------------------------------------|
| Number of LEDs: 1                    |
| Color Temperature (°K): 3000 / 4000  |
| Max. Delivered Lumen (lm): 540 / 560 |
| Nominal Lumen (lm): 1040 / 1080      |
| CRI: >80 CRI                         |
| Lamp Life (hrs): 60000               |
| OPTICAL                              |


Optic°: 1 Opening

### PATINGS AND CEPTIFICATIONS

| KATINGS AND CERTIFICATIONS                           |  |
|--|--|
| Certified By: Certified for North American Standards |  |
| IP rating: IP65                                      |  |
| IK Rating: IK08                                      |  |
| Bug Rating: B0 U2 G1                                 |  |

| PROJECT   |  |
|-----------|--|
| TYPE      |  |
| SPECIFIER |  |
| QUANTITY  |  |
| DATE      |  |



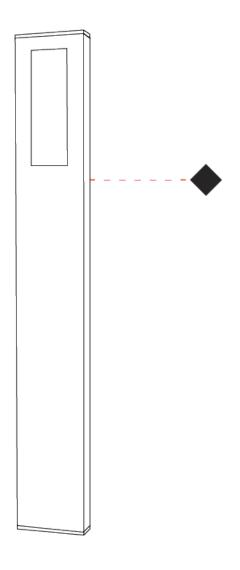






E9B120-

| PROJECT   |
|-----------|
| ТҮРЕ      |
| SPECIFIER |
| QUANTITY  |
| DATE      |







## E9B121-

base number

Temperature Options

1.To build a product code in our configurator select the specify button on the base model # product page

2. To build a manual product code on this datasheet choose from the options listed below in blue font and add the suffix to the base model #

## GENERAL

| Series: Slim                    |  |
|---------------------------------|--|
| Brand: Platek                   |  |
| Division: Exterior              |  |
| Mounting Type: Post             |  |
| Mounting Location: Above Ground |  |
| Subcategory: Bollard            |  |

| Mounting Education: Above Ground              |
|---|
| Subcategory: Bollard                          |
| PHYSICAL                                      |
| Shape: Rectangle                              |
| Length (mm): 116                              |
| Length (in): 4 1/16                           |
| Width (mm): 36                                |
| Width (in): $1^{\frac{7}{16}}$                |
| Height (mm): 800                              |
| Height (in): 31 $\frac{1}{2}$                 |
| Light Distribution: Direct                    |
| Screws: A4 stainless steel                    |
| Diffuser: Clear tempered glass                |
| Gasket: Gore (r) valve                        |
| Fixture Finish: GRY / ANT / COR               |
| Fixture Material: Extruded Aluminum           |
| Upon Request: Finishes - Black, White, Corten |
| TI TOTALONI                                   |

## **ELECTRICAL**

| Lamp Type: LED   |
|--|
| Input Wattage (W): 8.8   |
| Total Output Wattage (W): 8  |
| Dimming: Non-Dimmable  |
| Driver Included: Yes   |
| Driver Location: Integrated  |
| Driver Type: Constant Current - 120Vac   |
| Driver Class: Class 2  |
| Input Voltage (V): 120 - 277   |
| Constant Current (MA): 700   |
| Upon Request: Remote: 0-10Vdc dimming / Phase dimming / Non-<br>dimming 120/277Vac |
|  |

### LED

| Color Temperature (°K): 3000 / 4000  |  |
|--------------------------------------|--|
| Max. Delivered Lumen (lm): 600 / 625 |  |
| Nominal Lumen (lm): 1040 / 1080      |  |
| CRI: >80 CRI                         |  |
| Lamp Life (hrs): 60000               |  |
|                                      |  |


### OPTICAL

Optic°: 2 Openings

| RATINGS AND CERTIFICATIONS                           |
|--|
| Certified By: Certified for North American Standards |
| IP rating: IP65                                      |
| IK Rating: IK08                                      |
| Bug Rating: B0 U2 G0                                 |

| PROJECT   |  |  |  |
|-----------|--|--|--|
| TYPE      |  |  |  |
| SPECIFIER |  |  |  |
| QUANTITY  |  |  |  |
| DATE      |  |  |  |



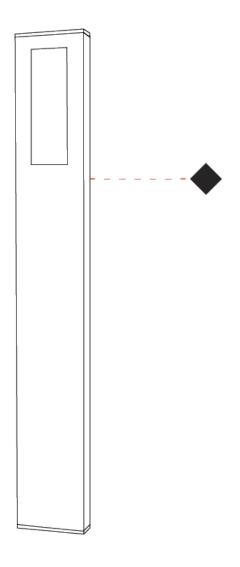






E9B121-

| PROJECT   |   |
|-----------|---|
| ТҮРЕ      |   |
| SPECIFIER |   |
| QUANTITY  | _ |
| DATE      |   |









# **SLIM**

| PROJECT   |  |  |
|-----------|--|--|
| TYPE      |  |  |
| SPECIFIER |  |  |
| QUANTITY  |  |  |
| DATE      |  |  |

### **Fixture Finish**

| Gray - GRY |  |
|------------|--|
|            |  |
|            |  |
|            |  |
|            |  |
|            |  |
|            |  |





**Digital:** Not all screens are calibrated the same, and therefore, colors will appear differently between screens. **Physical:** When texture is involved, there will be variations in color, character and tone within a product series and between product families.





# **SLIM**

| PROJECT   |
|-----------|
| TYPE      |
| SPECIFIER |
| QUANTITY  |
| DATE      |
|           |

# **LEGEND**

| <u></u>               | floor-mounted  | ¥       | pivotable  | *          | special LED (upon request) RGB, RGBW, tunable, gold+, meat+, art+, fashion+                    |
|-----------------------|--|---------|--|------------|--|
| 7                     | wall and ceiling: recessed and surface mounted               | C       | rotating   | 0          | warm dim / natural dimming LED   |
| $\overline{\uparrow}$ | ceiling-mounted and wall-mounted                             | Œ       | illuminate tilted  | 0          | rechargeable battery powered   |
| $\rightarrow$         | wall-mounted   | I       | color of suspension cable                                    | <u></u>    | fixture with natural vivid LED (upon request)  |
| Y                     | omni-directional light distribution                          | ↓       | length of suspension cable                                   | CRI        | color rendering index  |
| À                     | direct light distribution                                    |         | reflector degree selection                                   | <b>℃</b> K | color temperature  |
| X                     | direct/indirect light distribution                           | s s     | super spot   | LM         | lumen (luminous flux)  |
| Y                     | indirect light distribution                                  | *       | lens   | ₩          | efficacy (lumens per watt)   |
|                       | asymmetric light distribution                                | 8       | lens pack  | UGR        | Unified Glare Rating (UGR) range from 5-40   |
| Ā                     | aura light distribution                                      | 0       | shine ring   | *          | marine grade (AISI 316 stainless steel)  |
| R                     | round wall or ceiling cut-out                                | 0       | integrated shine ring with diffuser                          | 30         | walk on  |
| Z)                    | square wall or ceiling cut-out                               |         | free individual colors 01-29                                 | <b>9</b>   | drive on   |
| <b>€</b>              | the supplied jig specifies the cutout dimensions             | Ċ       | individual colors: 00 (free of charge), 01-25 (extra charge) | DSC        | Dark Sky Compliance  |
| <b>d</b> •+           | minimum distance (meters) lamp - object                      | •       | luminaire part to be colored (F1)                            | Ġ          | Americans with Disabilities Act (less than 4" off the wall located between 27"-84" from floor) |
| $\hat{\pm}$           | recessed depth   |         | luminaire part to be colored (F2)                            |            | lamp protected against explosion   |
| <b></b>               | ceiling thickness in mm                                      |         | luminaire part to be colored (F3)                            |            | blown glass using traditional methods by master glass blower                                   |
| 1                     | ceiling thickness selection                                  |         | luminaire part to be colored (F4)                            |            | acoustic material  |
|                       | dimmable DP (phase), DV (0-10V), DD (dali), DS (step-dim)    |         | luminaire part to be colored (F5)                            |            | protection class l, protection insulation  |
| -C                    | included or excluded LED driver/transformer/<br>control gear | •       | color of 3-circuit adaptor                                   |            | protection class II, protection insulation   |
| $\mathcal{S}$         | separately switchable  | $\odot$ | indirect diffuser  | . <b>.</b> | ETL Certified to UL and CSA Standards  |
| <b>•</b> <i>y</i>     | sensor   | 0       | direct diffuser  | շՄՆա       | UL Certified to UL and CSA Standards   |
|                       | remote control   | 1       | ball-proof (upon request)                                    | <b>®</b> : | CSA Certified to UL and CSA Standards  |
| J                     | available upon request                                       | 0       | accessory  | <b>②</b>   | Certified for North American Standards   |

## **IP RATING**

| IP20 | protected against ingress of solid bodies greater than 12.5mm (finger)  |
|------|---|
| IP33 | protected against ingress of solid bodies greater than 2.5mm protected against sprays of water up to 60 degrees from the vertical (rain)      |
| IP40 | protected against ingress of solid bodies greater than 1mm (wire) no protection against the ingress of moisture                               |
| IP43 | protected against ingress of solid bodies greater than 1mm (wire) protected against sprays of water up to 60 degrees from the vertical (rain) |
| IP44 | protected against ingress of solid bodies greater than 1mm (wire) protected against water splashed from all directions                        |
| IP54 | protected against limited ingress of dust (wet rooms/covered outdoor areas) protected against water splashed from all directions              |
| IP65 | protected against ingress of dust<br>protected against jets of water  |
| IP66 | protected against ingress of dust<br>protected against powerful jets of water or heavy seas   |
| IP67 | protected against ingress of dust<br>protected against immersion of water between 15cm - 1m for 30 minutes                                    |
| IP68 | protected against ingress of dust protected against immersion of water under pressure for long periods  |

## **IK RATING**

| 100000 | 281994000 PA-24598000 DEVENOUS PARTIES O  |
|--------|---|
| IK02   | protected against 0.2 joules impact (equivalent to 0.25kg mass dropped from 80mm above the surface)   |
| ІКОЗ   | protected against 0.35 joules impact (equivalent to 0.25kg mass dropped from 140mm above the surface) |
| IK04   | protected against 0.5 joules impact (equivalent to 0.25kg mass dropped from 200mm above the surface)  |
| IK05   | protected against 0.7 joules impact (equivalent to 0.25kg mass dropped from 280mm above the surface)  |
| 1K06   | protected against 1 joules impact (equivalent to 0.25kg mass dropped from 400mm above the surface)    |
| IK07   | protected against 2 joules impact (equivalent to 0.5kg mass dropped from 400mm above the surface)     |
| IK08   | protected against 5 joules impact (equivalent to 1.7kg mass dropped from 300mm above the surface)     |
| IK09)  | protected against 10 joules impact (equivalent to 5.0kg mass dropped from 200mm above the surface)    |

protected against 20 joules impact (equivalent to 5.0kg mass dropped from 400mm above the surface)

protected against 0.14 joules impact (equivalent to 0.25kg mass dropped from 56mm above the surface)  $\,$